iC-SM2L LINEAR AMR SENSOR (2 mm)



Rev C1, Page 1/8

FEATURES

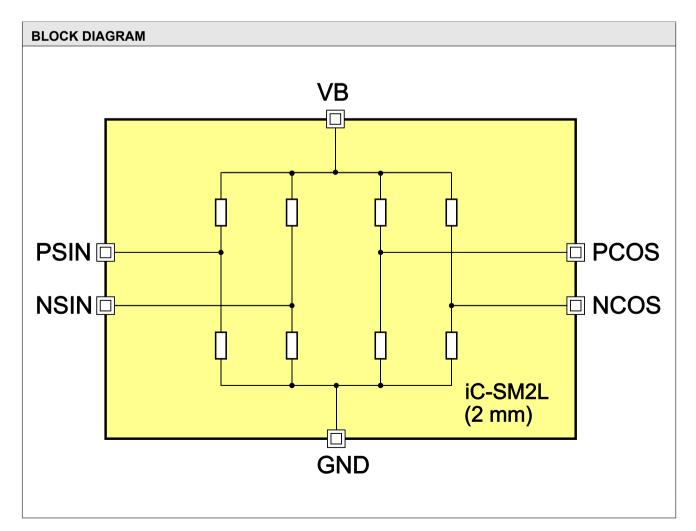
- Magneto resistive position sensor based on the AMR effect
- Strong field sensor for 2 mm N/S pole pitch
- One sine/cosine cycle per pole width (averaged using a pair of N/S poles)
- High interpolation due to a sine signal with few harmonics
- Low saturation field strength
- High amplitude consistency with changes in distance
- Resistant to strong magnetic fields
- Not sensitive to external homogenous magnetic fields
- Small SMT capable package

APPLICATIONS

- Linear position sensing
- Length measuring systems
- Off-axis hollow shaft rotary encoders

PACKAGES





iC-SM2L LINEAR AMR SENSOR (2 mm)



Rev C1, Page 2/8

DESCRIPTION

iC-SM2L is a linear position sensor which operates on the AMR effect (anisotropic magneto resistance) and has been designed to work with magnetic scales which have a N/S pole pitch of 2 mm.

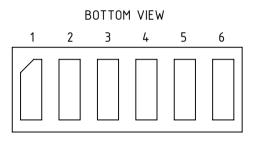
When the Sensor is moved along a magnetic scale with a N/S pole pitch of 2 mm the two Wheatstone bridges generate differential sinusoidal output voltages (PSIN - NSIN) and (PCOS - NCOS) phase-shifted at 90°. One sine/cosine cycle averaged using a pair of N/S poles is thus produced for a pole width. The absolute magnetic field strength must be large enough for the sensor to go into saturation and for the magnetization of iC-SM2L's resistor stripes to assume the direction of the outer magnetic fields.

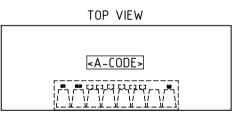
The amplitudes of the differential output voltages are largely independent of the magnetic field strength and thus not sensitive to changes in distance.

iC-SM2L is resistant to strong magnetic fields and not sensitive to external homogenous magnetic fields.

PACKAGING INFORMATION

PIN CONFIGURATION





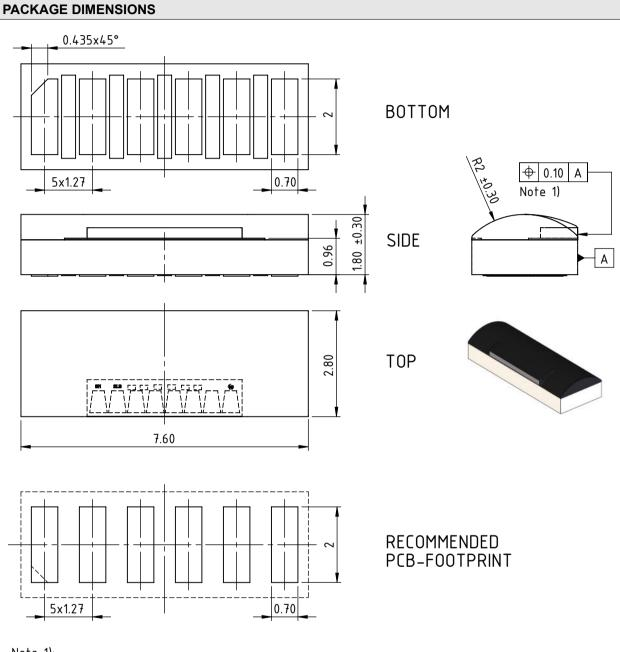
PIN FUNCTIONS No. Name Function

- 1 NCOS Inverted Cosine Output
- 2 PCOS Noninverted Cosine Output
- 3 VCC Supply Voltage
- 4 GND Ground
- 5 NSIN Inverted Sine Output
- 6 PSIN Noninverted Sine Output

IC top marking: <A-CODE> = assembly code (subject to changes).



Rev C1, Page 3/8



Note 1):

- Caution: Do not touch exposed sensor edge.
 Sensor edge can be set back or overhang by up to 0.05 mm vs. substrate egde.

All dimensions given in mm. General tolerances according to ISO-2768-mK Position tolerance of sensor pattern: ± 0.20 mm / ± 1 ° (with respect to backside pads).

dra_sm2c-sm2l_b_pack_1, 10:1



Rev C1, Page 4/8

ABSOLUTE MAXIMUM RATINGS

These ratings do not imply operating conditions; functional operation is not guaranteed. Beyond these ratings device damage may occur.

Item	Symbol	Symbol Parameter Conditions			Unit	
No.				Min.	Max.	
G001	V()	Voltage at VB		-10	10	V
G002	V()	Voltage at PSIN, NSIN, PCOS, NCOS		-10	10	V
G003	I()	Current in VB		-11	11	mA
G004	I()	Current in PSIN, NSIN, PCOS, NCOS		-11	11	mA
G005	Tj	Junction Temperature		-40	125	°C
G006	Ts	Chip Storage Temperature		-40	125	°C

THERMAL DATA

Operating conditions: VB = 5V ± 10 %

ltem	Symbol	Parameter	Conditions				Unit
No.				Min.	Тур.	Max.	
T01	Та	Operating Ambient Temperature Range	package LGA SM2C - standard temperature range - option ET: extended temperature range	-20 -40		90 125	°C °C
T02	Ts	Storage Temperature Range	package LGA SM2C	-40		125	°C
T03	ТІ	Soldering Peak Temperature	package LGA SM2C				
			t_{pk} < 20 s, convection reflow t_{pk} < 20 s, vapour phase			260 230	°C °C
			TOL (time on label) 8 h; please refer to customer information file No. 7 for details				



Rev C1, Page 5/8

ELECTRICAL CHARACTERISTICS

Operating Conditions:

VB = 5 V \pm 10 %, Tj = -40... 125 °C, |Hext| > 25 kA/m at the bottom edge of the sensor, unless otherwise noted

Item	Symbol	Parameter	Conditions				Unit
No.				Min.	Тур.	Max.	
Total	Device						
001	VB	Permissible Supply Voltage VB		-8		8	V
002	I()	Supply Current in VB	Tj = -4090 °C Tj = -40125 °C PSIN, NSIN, PCOS, NCOS open	3.4 2.5		7.0 7.0	mA mA
003	R()	Bridge Resistance of one sine/cosine bridge	Tj = 25 °C	1.8		2.6	kΩ
004	TC(R)	Bridge Resistance Temperature Coefficient		0.27	0.32	0.37	%/K
005	Vpk	Amplitude of Differential Output Voltages		8		20	mV/V
006	TC(Vpk)	Amplitude Temperature Coefficient		-0.4		-0.25	%/K
007	Vos	Diff. Output Offset Voltage	Hext = 0 kA/m at the bottom edge of the sensor	-2		2	mV/V
008	TC(Vos)	Offset Voltage Temperature Coefficient		-3		3	μV/V/K
009	Vrel	Relative Change in Amplitude	distance bottom edge of the sensor to the magnetic scale: 0 1.5 mm	-5		5	%
010	AAabs	Absolute Angle Accuracy	without offset voltage, distance bottom edge of the sensor to the magnetic scale: 0.5 mm	-1		1	DEG

APPLICATION INFORMATION

iC-SM2L is placed vertically above a magnetic scale with an equal distribution of N/S pole pairs.

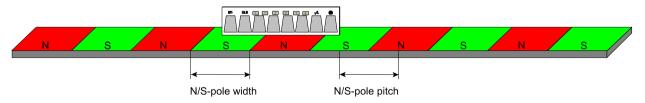


Figure 1: Placement of the iC-SM2L to a magnetic scale



Rev C1, Page 6/8

APPLICATION INFORMATION: Handling



Figure 2: Handling instruction: NOT OK.




Figure 3: Handling instruction: OK.

iC-SM2L LINEAR AMR SENSOR (2 mm)



Rev C1, Page 7/8

REVISION HISTORY

Rel.	Rel. Date*	Chapter	Modification	Page
B1	14-07-04		Datasheet replaces former iC-SM2L datasheet release A2 and package datasheet LGA SM2C release A3.	all
		1		
Rel.	Rel. Date*	Chapter	Modification	Page
B2	14-10-14		All package Figures updated	1 - 3
Rel.	Rel. Date*	Chapter	Modification	Page
C1	2015-11-17	THERMAL DATA	Extended operating temperature as available option	4
		ORDERING INFORMATION	Ordering code for extended operating temperature range	8
		ELECTRICAL CHARACTERISTICS	Item 002 expanded for standard and extended temperatur range	5

iC-Haus expressly reserves the right to change its products and/or specifications. An info letter gives details as to any amendments and additions made to the relevant current specifications on our internet website www.ichaus.com/infoletter; this letter is generated automatically and shall be sent to registered users by email

Copying - even as an excerpt - is only permitted with iC-Haus' approval in writing and precise reference to source.

iC-Haus does not warrant the accuracy, completeness or timeliness of the specification and does not assume liability for any errors or omissions in these materials.

The data specified is intended solely for the purpose of product description. No representations or warranties, either express or implied, of merchantability, fitness for a particular purpose or of any other nature are made hereunder with respect to information/specification or the products to which information refers and no guarantee with respect to compliance to the intended use is given. In particular, this also applies to the stated possible applications or areas of applications of the product.

iC-Haus products are not designed for and must not be used in connection with any applications where the failure of such products would reasonably be expected to result in significant personal injury or death (*Safety-Critical Applications*) without iC-Haus' specific written consent. Safety-Critical Applications include, without limitation, life support devices and systems. iC-Haus products are not designed nor intended for use in military or aerospace applications or environments or in automotive applications unless specifically designated for such use by iC-Haus.

iC-Haus conveys no patent, copyright, mask work right or other trade mark right to this product. iC-Haus assumes no liability for any patent and/or other trade mark rights of a third party resulting from processing or handling of the product and/or any other use of the product.

* Release Date format: YYYY-MM-DD



Rev C1, Page 8/8

ORDERING INFORMATION

Туре	Package	Options	Order Designation
iC-SM2L	6-pin LGA SM2C, 7.6 mm x 2.8 mm, thickness 1.8 mm RoHS compliant	standard	iC-SM2L LGA SM2C
		extended operating temperatur range	iC-SM2L LGA SM2C ET -40/125

Please send your purchase orders to our order handling team:

Fax: +49 (0) 61 35 - 92 92 - 692 E-Mail: dispo@ichaus.com

For technical support, information about prices and terms of delivery please contact:

iC-Haus GmbH Am Kuemmerling 18 D-55294 Bodenheim GERMANY Tel.: +49 (0) 61 35 - 92 92 - 0 Fax: +49 (0) 61 35 - 92 92 - 192 Web: http://www.ichaus.com E-Mail: sales@ichaus.com

Appointed local distributors: http://www.ichaus.com/sales_partners